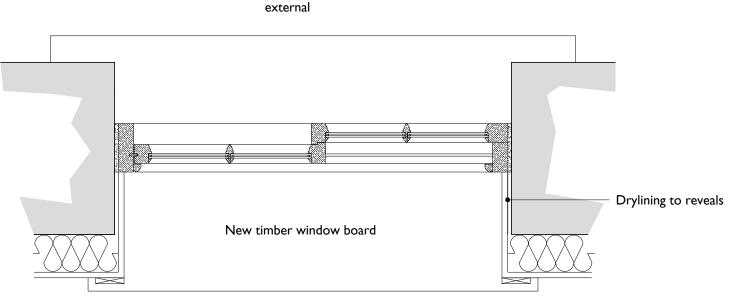

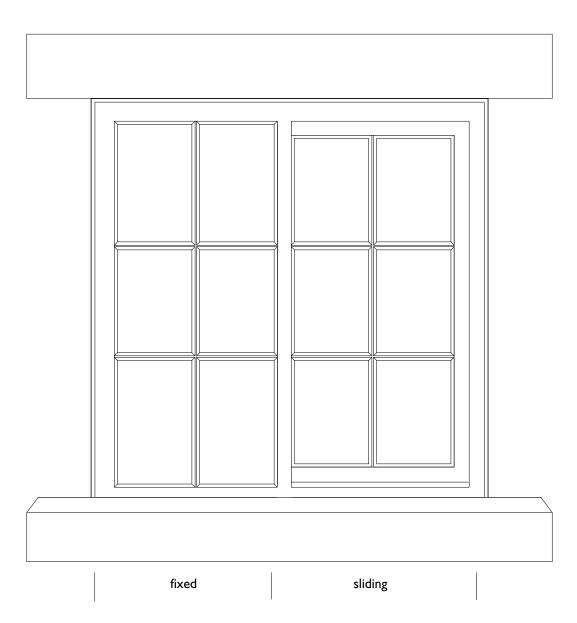


Internal Elevation of window





1:10 SCALE BAR



External Elevation of window

Note:

New Yorkshire sliding sash to be painted timber with slimline double glazing.

As Proposed Proposed Yorkshire Sliding sash detail.

Woodhall Planning and Conservation

Figured dimensions only to be taken from this drawing. All dimensions to be checked on site and any discrepancies should be reported to the architect immediately.

REVISIONS: Rev .-//./// BY

BAILEY HALL BARN, HURST GREEN

WOODHALL

Woodhall Lane Calverley Leeds LS28 5NY

Telephone: 0113 - 255 4660 Facsimile: 0113 - 256 9688 e- mail:

planning@woodhall.co.uk

I-10 @ A3 21.12.12 Date:

Dwg no.: 2647-01-211

HJW/SA