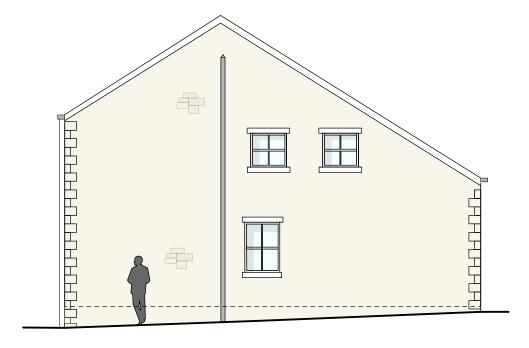
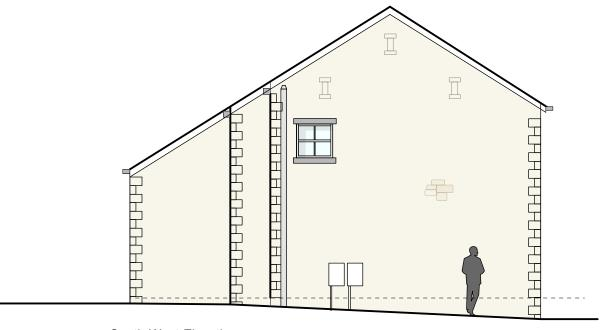


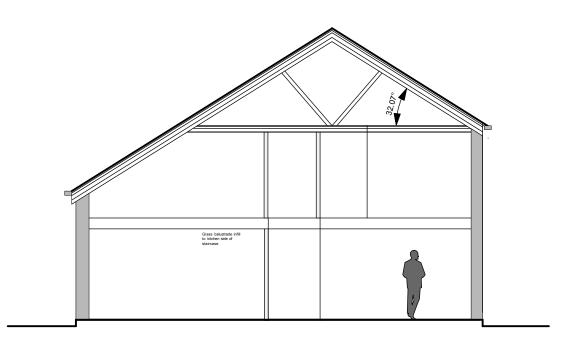
North West Elevation



North East Elevation




South West Elevation



Section A-A

This drawing is the property of IWA Architects. Copyright is reserved by them and the drawing is issued on condition that it is not copied either wholly or in part without the consent in writing of IWA Architects.

Dimensions should not be scaled. All dimensions to be checked on site by the contractor before commencement of the relevant part of the work



Rev Date Description

Extension to Mill Hey Croft, Sawley Road

Existing Elevations and Section

Drwg. No.: 2125.E.003 Rev.: -Date: Dec '14 | Scale: 1:100@A3

IWA Architects

- t: + 44 (0) 1200 423487 f: + 44 (0) 1200 458278 e: admin@iwarchitects.co.uk