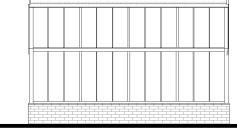
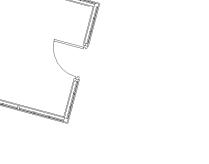


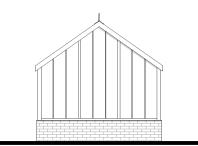
Proposed Greenhouse East Elevation 1 : 100



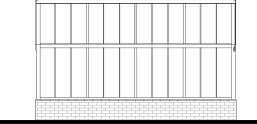
Proposed Greenhouse North Elevation 1:100



Proposed Floor Plan 1:100



Proposed Greenhouse West Elevation 1:100



Proposed Greenhouse South Elevation 1:100

