

Aerial Location

<u>KEY</u>

В - Boiler

EFP - Electric Fire Place Ε - Electric Meter

- Extractor Fan ExF

EWI -

FB - Fire Break

G - Gas Meter

GF - Gas Fire

HLV - High Level Vent

- Inspection Chamber

 Loft Hatch LH

LLV - Low Level Vent

Rad - Radiator

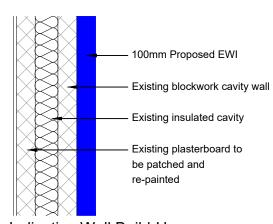
RWP - Rainwater Pipe

SVP - Soil ventilation Pipe

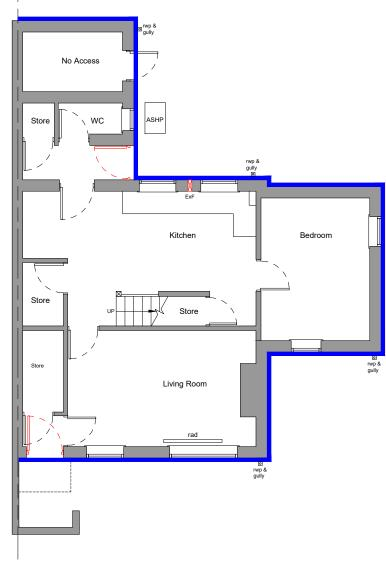
PIV - Positive Input Vent SD - Standard Detail

ND - Special Detail

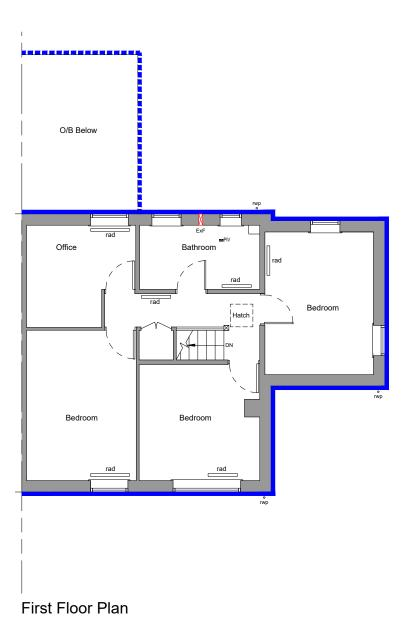
WWP - Wastewater Pipe




Indicative Wall Build-Up



Ground Floor Plan





SAFETY, HEALTH AND ENVIRONMENTAL INFORMATION:

IN ADDITION TO THE HAZARDS / RISKS NORMALLY ASSOCIATED WITH THE TYPES OF WORK DETAILED ON THIS DRAWING, NOTE THE FOLLOWING;

| Residual Risks : | |
|-------------------------|---------------------------------|
| Action to be Taken : | Refer to Health and Safety Plan |
| | Nelei to Health and Salety Flan |

NOTES

| REV | DATE | AMENDMENTS | BY | APR'D |
|-----|----------|------------------------------|----|-------|
| 11 | 08.09.23 | FIRST ISSUE | TC | SS |
| 2 | 13.10.23 | ISSUED FOR PLANNING APPROVAL | TC | SS |

Do not scale from this drawing.

All dimensions must be checked on site by the Contractor prior to the

commencement of any fabrication or building works.
Where applicable, dimensions and details are to be read in conjunction with specialist consultants' drawings and/or other specifications; any disparity is to be brought to the attention of Michael Dyson Associates Limited prior to the commencement of any fabrication or building works.

©This drawing is the property and copyright of Michael Dyson Associates

Limited, it shall not be copied to any other party without the express written consent of an authorised director of Michael Dyson Associates Limited.



Michael Dyson associates Itd

Excellence in Housing Consultancy

West House, Meltham Road, Honley, Huddersfield HD9 6LB t. 01484 666888 f. 01484 664186 w. www.mdyson.co.uk

CLIENT : Onward

Retrofit and Refurbishment Works

Lancashire

PROJECT:

Based on 15 Kirkfield, PR3 2GL

TITLE :

Proposed GA Plans Archetype R

| DRAWN BY : | TC | APPROVED BY : | SS | | |
|--------------|-------------------|---|-----------|------|-----|
| DATE : | Aug 2023 | DATE : | Sept 2023 | | |
| SCALE: | 1:100 @ A3 | ORIGINAL DRAWING SIZE 297 x 420 - A3 | | | |
| DRAWING No : | 9005-02 (R)-20115 | | | REV. | P02 |