
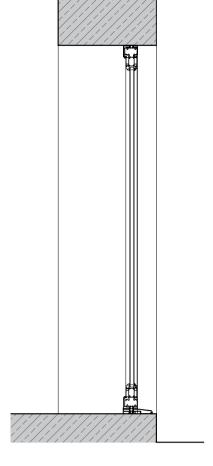
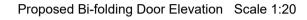
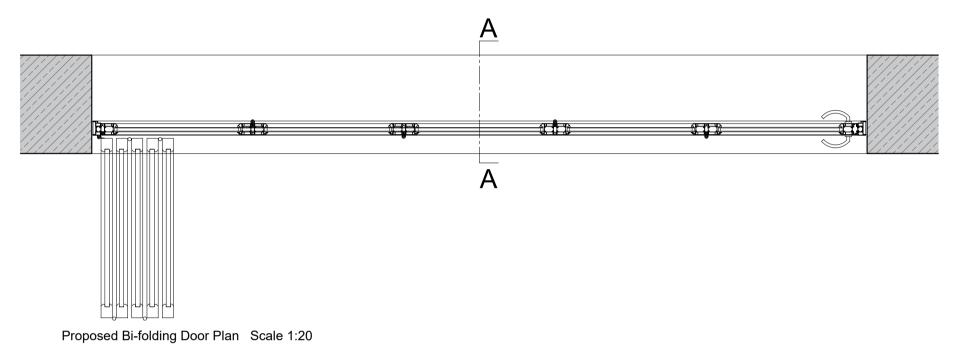
## **Bi-folding Door Details:**





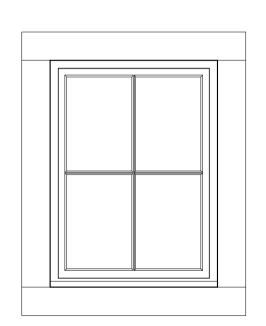
Proposed Section A-A Scale 1:20





,

## Timber Casement Window Details:



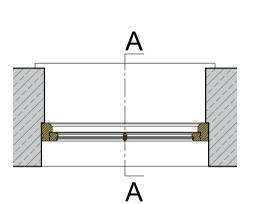
Proposed Timber Casement Window Elevation Scale 1:20



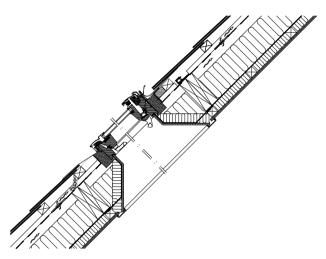
Proposed Section A-A Scale 1:20



Proposed Conservation Roof Light

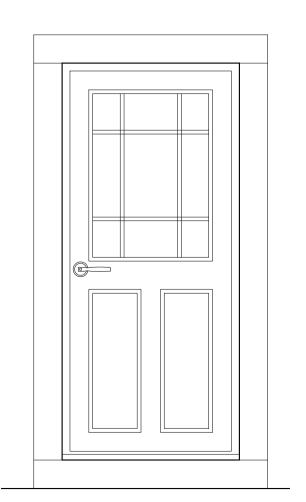


Proposed Casement Window Plan Scale 1:20

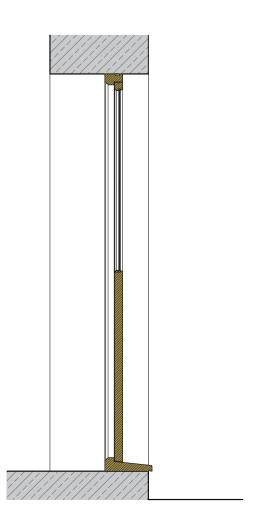


Proposed Conservation Roof Light Section Scale 1:20

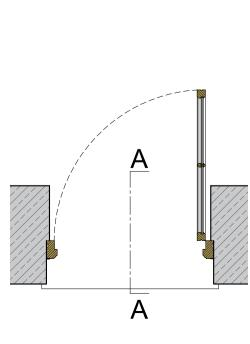
## Timber Door Details:




Proposed Timber Door Elevation Scale 1:20



Proposed Timber Door Section A-A Scale 1:20



Proposed Timber Door Plan Scale 1:20



SUNDERLAND PEACOCK