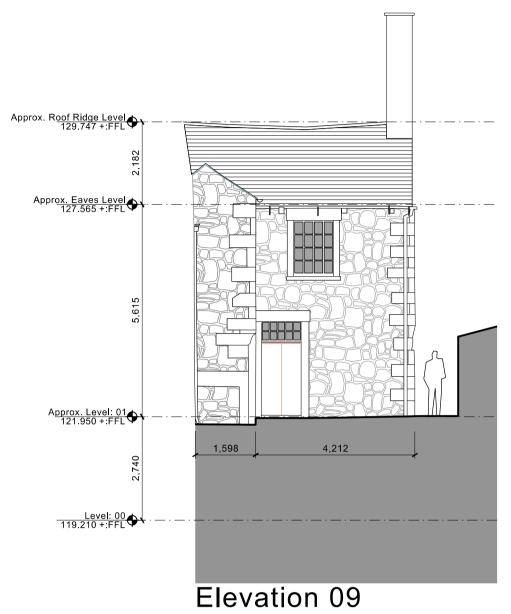
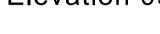
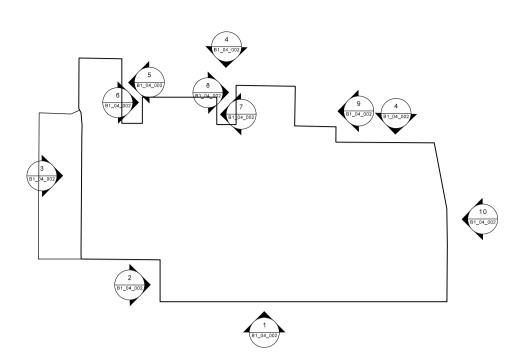


Elevation 10 (East Facing)





Copyright of this drawing is vested in Splus Architect and it must not be copied or reproduced without written consent, Figured dimensions only are to be taken from this drawing. DO NOT SCALE OFF THIS DRAWING IF IN DOUBT ASK All contractors must visit the site and be responsible for taking and checking all dimensions relative to their work. Splus architects are to be advised of any variation between drawings and site conditions. Electronic data/ drawings issued as 'read only' and should not be Interrogated for measurement. All dimensions and levels should be 'read only' from those values stated in text, on the drawings KEY PLAN:



Note: Existing roof and windows to be repaired, with like for like materials, or replaced to match existing.

Key

01	Sandstone to match existing	
----	-----------------------------	--

- 02 Dressed sandstone surround/lintel
- 03 Timber framed glazed unit
- 04 Aluminium SSG curtain walling system
- 05 Clerestory glazing to match adjacent glazed curtain walling
- 06 Glazed rooflight
- 07 Slate to match existing
- 08 Lead clad roof edge
- 09 Timber pivot door set within SSG system
- 10 Recessed lead panel
- (1) Glazed lean-to roof and associated elevation.
- 12 Proposed stepped access & balustrade to cellar and kitchen
- (13) Proposed escape door
- 14 Sedum roof
- 15 Render
- 16 Timber cladding

REV: DATE: DETAILS:

4th Floor The Hiv**e**

5 plus arc	47 Lever Street Manchester M1 1FN						
			+44	(0)161 228 0211			
PROJECT: www.5plusarchitects.com Chipping Masterplan TITLE: The Mill Hotel Proposed Elevations 8 - 10							
SCALE:	ORIGIN DATE:	DRAWN:		CHECKED:			
1:100@A1	01.05.13	JDH		JM			
stat u s: Planning							
PROJECT DRAWING N		REV:					
05024 B1_04_004 B							
Architecture Masterplanning Interiors Graphics Branding							